

DRAW WIRE SENSOR

AWP 512

"High strength stainless steel wire"











- Different stroke (measuring) lengths between 0...8000 mm and 0...12000 mm
- ±1% FS linearity
- Potentiometric, 0-10 VDC, 4-20 mA or CANopen output options
- Redundant output option
- IP54 protection class (Optional IP67)
- Compact design and easy installation
- 2 m/s maximum speed
- Shock/vibration resistant
- Aluminum body

AWP 512 series draw wire sensors; consists of a rotary potentiometer which is controlled by stainless steel wire. They make measurement by pulling and rewinding stainless steel wire. They converts linear motion to potentiometric, analog or CANopen output.

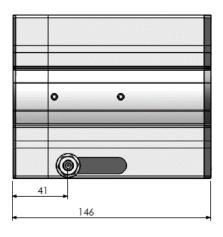
Optionally, redundant output, different cable length or socket model can be requested.

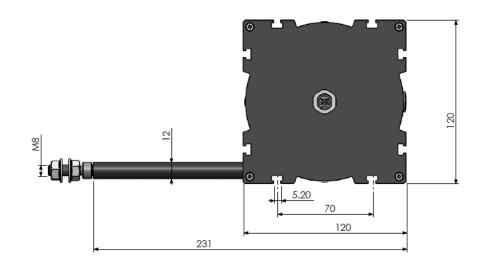
MECHANICAL DATA

Mechanical and Environmental Data			
Stroke (measuring) Length	Different measuring lengths between 08000 mm and 012000 mm		
Linearity	±1% FS		
Maximum Speed	2 m/s		
Required Force	12N		
Protection Class	IP54 (Optional IP67)		
Operating Temp.	-25°C +85°C		
Relative Humudity	%95		
Materials	Body	Aluminum/plastic	
	Measuring Wire	Stainless steel	

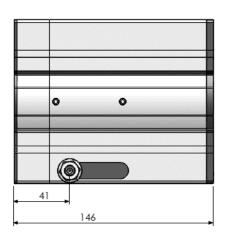
MECHANICAL DIMENSIONS (mm)

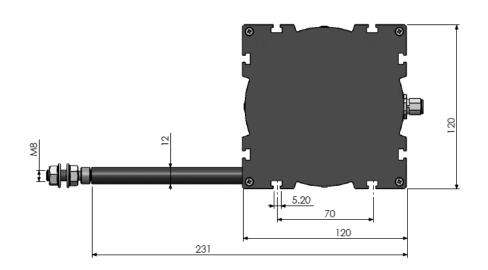
M12 Connector Output From Backside

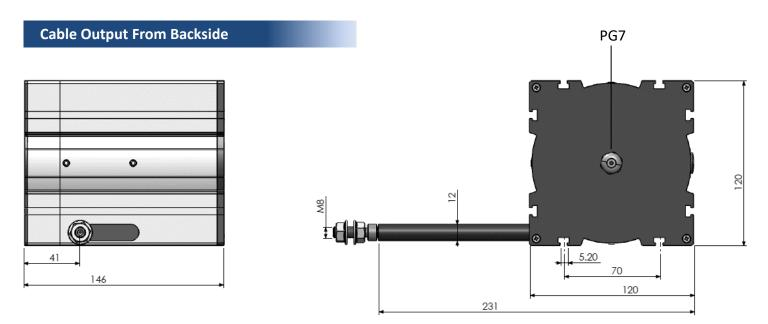


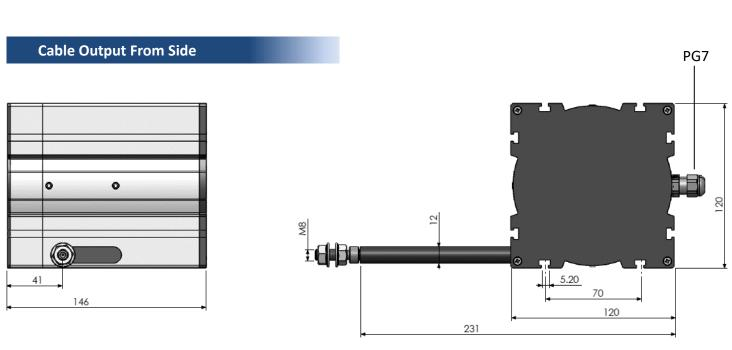


M12 Connector Output From Side









ELECTRICAL DATA

ANALOG OUTPUT

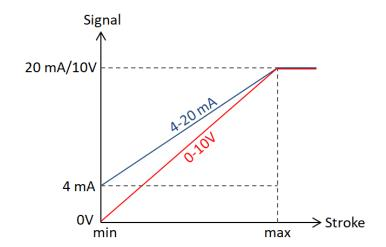
Measuring Type	Potentiometric		
Output Signals	Potentiometric	0 10 V	4 20 mA
Resistance	5 KΩ (standard), 10 KΩ	-	-
Supply Voltage	42V max.	1230 VDC	1230 VDC
Reverse polarity protection	Yes		
Short circuit protection	Yes		
Electrical Connection	3x0,14 mm² shielded cable or M12 connector (optional others)		

0-10V or POTENTIOMETER Connection			
Signal	Cable Color	M12 5 pin male connector	
Earth	Silver	Pin 1	
+V	Red	Pin 2	
0V	Black	Pin 3	
0-10V / Pot	Yellow	Pin 4	
-	=	Pin 5	

	4-20 mA Connection			
		M12 5 male connector		
Signal	Cable Color	2 1 1 4		
Earth	Silver	Pin 1		
+V	Red	Pin 2		
-	=	Pin 3		
4-20 mA	Yellow	Pin 4		
-	=	Pin 5		

 $^{^{*}}$ 1 pcs M12 5 pin male connector is used as standard for single output models

^{*} Different socket models can be requested optionally.



^{*} Redundant models have two outputs. 1 pcs M12 5 pin male and 1 pcs M12 5 pin female sockets are used as standard.

CANopen OUTPUT

Measuring Type	Potentiometric	
Device Type	CANopen, CiA DS406	
Communication profile	CiA 301	
Node ID	Between 1 and 127, it can be adjusted with LSS or SDO	
Baud Rate	10 kBit/s, 20 kBit/s, 50 kBit/s, 100 kBit/s, 125 kBit/s, 250 kBit/s, 500 kBit/s, 800 kBit/s, 1	
PDO Data Rate	500 ms	
Error Control	Heartbeat, Emergency Message	
PDO	2 Tx PDO	
PDO Modes	Event/Time triggered, Synch/Asynch	
SDO	1 server	
Position Information	Object Dictionary 6004	
Termination Resistance	Optional, specify at the order stage.	
Supply Voltage	1030 VDC	
Reverse polarity protection	Yes	
Short circuit protection	Yes	
Electrical Connection	6x0,34 mm ² twisted shielded cable or M12 5 pin male + M12 5 pin female connector	


*Click for CANopen EDS file.

Signal	Cable Color	M12 5 pin male connector	M12 5 pin female connector
CAN_SHIELD	Silver (mesh)	Pin 1	
+V (1030 VDC)	Red	Pin 2	
GND (0V)	Black	Pin 3	
CAN_H	Yellow	Pin 4	
CAN_L	Green	Pin 5	

^{*} CANopen models have 2 outputs. 1 pcs M12 5 pin male and 1 pcs M12 5 pin female sockets are used as standard. * Different socket models can be requested optionally.

MOUNTING AND WARNINGS

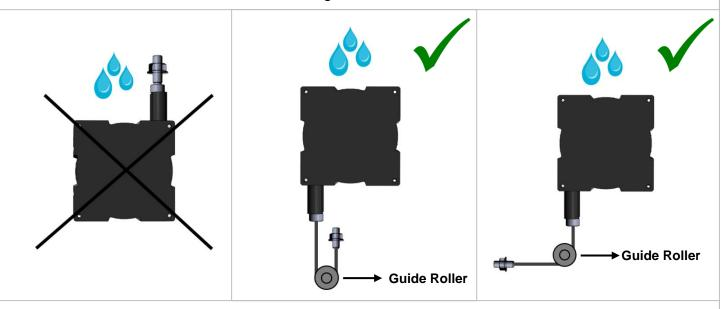
1. Never release the wire after pulling. Otherwise, the coil spring will be damaged.




2. Mount the sensor according to the mounting directions shown below.



3. If there is a trickle of water (like a rain), the wire outlet must not be a drip of water upstream. If needed please use guide rollers.



4. The wire should not be pulled in angular. If needed, please use guide rollers.



Important Note(!): Failure to comply with these recommendations, the malfunctions that may occur will not be under the warranty.

SAMPLE APPLICATION FIELDS

- Elevators
- Press machines
- Crane systems
- Wood processing machines
- Marble processing machines
- Storage positioning
- Dam protections
- Sluice gate control
- Air compressors

- Glass processing machines
- Lifting platforms
- Applications in medical technologies (operating table etc.)
- Forklifts
- Screw machines
- Paper machines
- Sewing machines
- Hydraulic machines

- Sheet metal machines
- Printing machines
- Horizontal control equipments
- Construction machines
- Industrial robots
- Injection machines
- X-Y axis displacement
- Liquid level measurements and position control













ORDER CODE

Resistance (1) **Output Type** No Code: Analog or CANopen **Cable or Socket Direction** No Code: Single Output output B: From backside : Redundant **5K:** 5 KΩ (standard) Model **10K**: 10 KΩ S: From side Output) AWP 512 -XXXX XXX -XXX X XXXX -XXXX **Output Signals Protection Class** Electrical Connection (2) **Stroke Length** No Code: Potentiometric Different measuring lengths No code: IP54 (std) **3M** : 3 m cable ٧ : 0-10 VDC between 0...8000 mm and IP67 : IP67 **5M** : 5 m cable Α : 4-20 mA 0...12000 mm 10M: 10 m cable C : CANopen

S13F: M12 5 pin female conn. **S13M**: M12 5 pin male conn.

S13FM: M12 5 pin female + M12 5 pin male

Conn.(available on redundant and CANopen models)

- (1) For products with analog or CANopen output, resistance value is not selected. Please contact for other resistance options for potentiometric output products.
- (2) The product can be requested with cable or socket.

As standard;

For single output models, 1 pcs M12 5 pin male socket (S13M) is used.

For redundant and CANopen output models, 1 pcs M12 5 pin female + 1 pcs M12 5 pin male socket (S13FM) is used.

However, different socket combinations may be requested as in the examples below.

Please contact us for any other socket model other than M12.

Sample 1 (Potentiometric output): AWP 512-8000-5K-S13M-S

AWP 512 series, 8000 mm stroke, 5K resistance, M12 5 pin male socket, side socket outlet, potentiometric output

Sample 2 (CANopen output): AWP 512-8000-S13FM-B-C-DUAL

AWP 512 series, 8000 mm stroke, 1 pcs M12 5 pin female + 1 pcs M12 5 pin male socket, backside socket outlet, CAN output, redundant

Sample 3 (Analog output): AWP 512-8000-3M-S-A-DUAL

AWP 512 series, 8000 mm stroke, 3 meters cable output, side cable outlet, current output, redundant